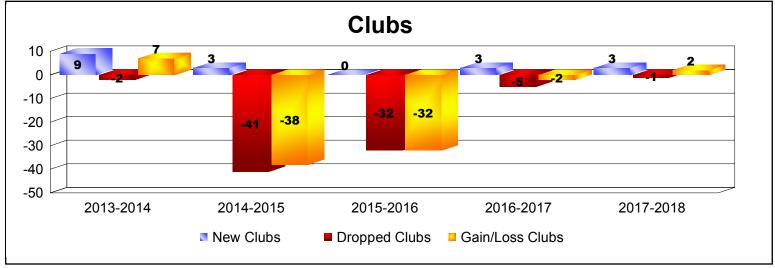
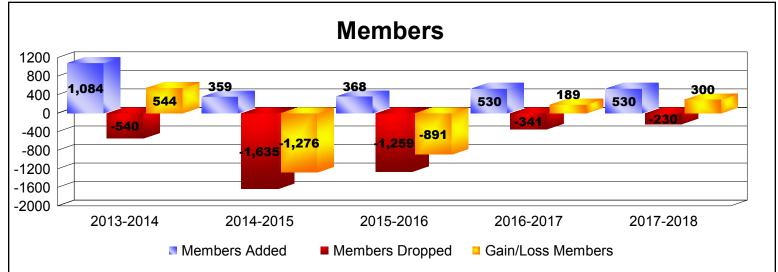
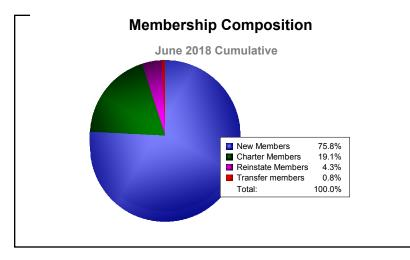
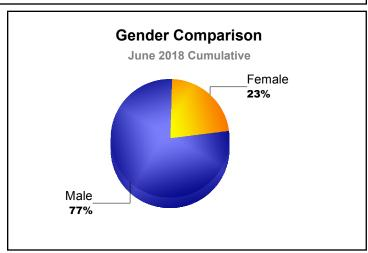
District 321A3 As of June 2018 Cumulative

Year	New Clubs	Dropped Clubs	Gain/ Loss Clubs	New Members	Charter Members	Reinstate Members	Transfer Members	Total Member Added	Total Members Dropped	Gain/ Loss Members
2013-2014	9	-2	7	672	289	96	27	1084	-540	544
2014-2015	3	-41	-38	201	77	66	15	359	-1635	-1276
2015-2016	0	-32	-32	134	48	73	113	368	-1259	-891
2016-2017	3	-5	-2	298	136	72	24	530	-341	189
2017-2018	3	-1	2	402	101	23	4	530	-230	300
Average	4	-16	-13	341	130	66	37	574	-801	-227









MBR0065 Page 1 of 1 8/27/2018 9:23:19AM